# INFLUENCE OF THYME VULGARIS SUPPLEMENTATION ON BUFFALO CALVES DIGESTIBILITY, HAEMOBIOCHEMICAL PROFILE AND PRODUCTIVE PERFORMANCE

A.A. Marwan<sup>1</sup>, W.M.S. El-Desokey<sup>2</sup>, and A.M. Singer<sup>3</sup>

<sup>1</sup>Animal Production Dept., Fac. of Agric., Ain Shams Univ., Egypt. <sup>2</sup>Agrometeorological Applications Dept., Central Laboratory for Agriculture Climate, Agriculture Research Center, Ministry of Agriculture & Land Reclamation, Egypt. <sup>3</sup>Animal and Poultry Production Dept., Fac. of Agriculture and Natural Resources. Aswan Univ., Egypt. Corresponding author: A.M.Singer; E-mail: <u>dr.abdalla.mansour@agr.aswu.edu.eg</u>

(Received 18/7/2024, accepted 11/8/2024)

## SUMMARY

This work was fulfilled to assess the effect of supplementation diets with thyme plant in buffalo calves on growth performance criteria, digestibility coefficient and certain biochemical indices. A total number of 15 buffalo calves of (4-6) months of age and 121.44 kg average body weight were classified randomly into three equal groups (5 animals per each): Animals of T1 (control group) were fed on basal diet only and those of T2 and T3 (treated groups) were fed basal diet supplemented with 5 and 10 g of thyme plant per head daily, respectively. The experiment was expanded for 90 days. Blood plasma was obtained from all experimental animals in all groups at the finishing of study for detecting certain blood biochemical parameters. Results showed that treated groups were higher (P $\leq$ 0.05) in blood plasma total protein, albumin and triglyceride, globulin (P $\geq$ 0.05), while there were non-significant decreases in BUN (Blood urea nitrogen), AST, ALT and creatinine levels in treated groups with thyme (T2 and T3) in comparing with those in control one (T1). Groups supplemented by thyme plant (T2 and T3) recorded improvement (P $\leq$ 0.05) in digestibility, growth performance and best feed conversion ratio compared with the control group (T1). The results collected from this study proposed that buffalo calves fed diets supplemented with thyme plant as a medicinal herb, showed significantly higher total weight gains, daily weight gains, and feed conversion rates.

Keywords: Buffalo calves, thyme, digestibility, biochemical profile and growth performance.

## **INTRODUCTION**

Feed additives in ruminant nutrition play an essential role in enhancing nutrient utilization, promoting animal health, and improving overall performance. Benchaar *et al.* (2008) and Firkins *et al.* (2007) confirmed that feed additives have positive effects on rumen fermentation, reducing methane emissions, rumen stability, optimizing digestion and enhancing feed efficiency in cattle.

Moreove, Yang *et al.*, (2010) mentioned that essential oil (EO) that's come from plant extraction can be used effectively as a feed additive in ruminant nutrition. Also, essential oils are used as natural replacements of antibiotics, enhancing growth, feed efficiency and preventing future health damage to consumers, derived from residues of antibiotics (Ornaghi *et al.*, 2017). They display many antibacterial properties (Walsh *et al.*, 2003), primarily due to thymol and carvacrol, the essential components of thyme oil (Dauqan and Abdullah, 2017).

Thyme (*Thymus vulgaris L.*) is a perennial subshrub that belongs to the Lamiaceae family and can live for ten to fifteen years. Its propensity is both horizontal and upright, and during time, the stem becomes woody. According to Ozguven and Tansi, (1998), the plant is gynodioecious, meaning that populations comprise both hermaphrodite and female individuals. Thyme is a plant that grows all over the world and can be reproduced by seeds and vegetative parts such as root cuttings (Ozguven and Tansi, 1998).

Thyme is a lasting bush that has a place in the *Labiatae* family and is dispersed in Eurasia and the Mediterranean locale (Stahl-Biskup and Venskutonis, 2012). Thymus species are vital restorative plants. Numerous studies have already examined the antioxidant activity of thyme and its extracts (Dauqan and Abdullah, 2017; Al-asmari *et al.*, 2016).

Eat less containing refined thyme clears out repressed the lipid and shade oxidation of sheep meat (Nieto et al., 2020), whereas eating less supplemented with 20 g/h/d of a thyme-celery blend expanded the serum

concentrations of glucose, thyroxine, and glutamate-pyruvate transaminase concentrations in Barki ewes (Khattab *et al.*, 2020). Supplementing with 15 g/h/d of thyme to the Barki sheep diets increases nutrient digestibility and the longissimus muscle region (Shaaban *et al.*, 2021).

Omidbeygi *et al.*, (2007) concluded that thyme supplementation may have potential effects on digestion and blood components via promoting the production of digestive enzymes and thyme contains compounds with antioxidant properties that could positively influence blood components. Using of thyme oils within the dietary admissions moved forward rumen maturation in goats (El-Essawy *et al.*, 2021), but not in dairy cows (Benchaar, 2021). Nevertheless, insufficient data were presented about the diet, metabolism, biochemical makeup, and growth characteristics of buffalo calves given thyme leaves and stem supplements.

## MATERIALS AND METHODS

This study was conducted at the Experimental Research Station belongs to Faculty of Agriculture, Ain Shams University located in Shalakan village, Qalubia Governorate, Egypt. It was lasted for 90 days from 3 March 2023 to 1 June 2023.

#### The experimental animals and rations:

Fifteen buffalo male calves of about (4-6) months and 121.44 kg average body weight were distributed randomly into three experimental groups (T1, T2 and T3) of 5 animals in each group. Where, T1 is a control group fed on basal diet, T2 and T3 are the treated groups supplemented with 5 and 10 g/h/d ground thyme stems and leaves added to their basal diet respectively. Animals were fed according to NRC (2001). The composition of basal diet is presented in Table (1), while the composition of thyme vulgaris is shown in Table (2).

#### Table (1): Chemical composition of the experimental feed stuffs (% on DM basis).

Feed stuff	DM	OM	CF	СР	EE	NFE	Ash	AIA**
Berseem	16.79	91.35	29.03	19.50	3.67	39.15	8.66	4.49
Rice straw	91.21	81.98	45.18	3.91	1.89	31.00	18.01	14.01
CFM*	90.26	92.83	19.75	16.39	3.06	53.63	7.17	5.28

\* CFM: Concentrate feed mixture, \*\*AIA: Acid insoluble ash

\* The CFM composed of 38% ground maize, 15% soybean meal, 34% wheat bran,

5% rice bran, 3% molasses, 1% mineral salts, 2% limestone powder, 1% Sodium Bicarbonate and 1% sodium chloride.

Table (2): Chemical composition	of thyme vulgaris	(% on DM basis).
---------------------------------	-------------------	------------------

Feedstuffs	DM	СР	EE	CF	Ash	NFE
Thyme V.	89.82	9.08	5.73	18.58	9.70	56.91

#### Analytical methods:

The samples of feedstuffs and feaces were analyzed to determine the chemical composition by using the A.O.A.C (1995) procedure to determine moisture, dry matter, organic matter, crude protein, crude fiber, ether extract and ash contents, while nitrogen free extract (NFE) content was calculated by difference.

### Digestibility trials:

Digestibility trials were carried out for all experimental animals using a grab sample method according to (Schneider and Flatt, 1975), where acid insoluble ash (AIA) was applied to determine the nutrient's digestibility as a natural internal marker.

#### Blood plasma:

Blood samples were collected from the jugular vein from all calves at the end of the experiment. Blood samples were collected into clean dried tubes with EDTA. Samples were obtained by centrifuging at 4000

(rpm) for 15 minutes to determine the selected biochemical analysis. Blood plasma was analyzed for total protein (Armstrong and Carr, 1964), albumin (Doumas *et al.*, 1971), urea (March, 1965), creatinine (Husdan, 1968), GPT and GOT (Reitman and Frankel, 1957), cholesterol (Trinder, 1969) and triglyceride (Fassati, 1982): Globulin was calculated by difference.

## Productive performance parameters:

Live body weights were individually recorded at two-week intervals. The average daily body weight gain was individually calculated. Daily feed intake was determined for each replicate treatment by the difference between the daily offered feed and the daily residual one. Feed conversion ratios were obtained by dividing the amount of feed consumption per calf by the corresponding weight gain in a certain stage (two weeks).

#### Statistical analysis:

The data obtained were statistically analyzed using (SAS) User's Guide (2001). Separation among means was detected by using Duncan multiple tests, (1955).

## **RESULTS AND DISCUSSION**

Based on our current research results, dry matter intake data showed overly increased but not significant (P $\ge$ 0.05) dry matter intake when we supplemented the male buffalo calves' basal diet with thyme stems and leaves at 10 g/h/day (Table 3 and Fig. 1) compared with other experimented groups. However, adding thyme stems and leaves at 5 g/h/day (T2) showed lower (P $\ge$ 0.05) dry matter intake values (within the period 0 to 60 days) than control group (T1), followed by a convergence until the end of the experiment (61 to 90 days).

In general, the results of using thyme showed an improvement in the dry matter consumed by ruminants, but it seems to be related to other factors. One of the most important factors was the concentration of use or the rate of addition of thyme. Such findings were mentioned by Khamisabadi *et al.* (2016) and (Wafa *et. al.*, 2022). Whereas, (Khamisabadi *et. al.*, 2016) concluded that thyme treatment increased (P<0.05) nutrient intake when reaching 3% of diet DM with fattening Sangabi lambs, and (Wafa *et. al.*, 2022) results indicated an increase in dry matter intake (P<0.05) when adding thyme (Thymus vulgaris) extract by 40 mg/kg BW to male Friesian calves during both the suckling interval (4–105 d) and post-weaning interval (106–150 d) compared with the control group.

### Nutrients digestibility:

Based on current research results shown in Table (4) supplementing the male buffalo calves' basal diet with 10 gm/h/d (T3) thyme (stems and leaves) clearly showed significance ( $P \le 0.05$ ) increasing the digestibility coefficient of DM, OM, CP, EE, and NFE compared with the control group. However, T2 (5 gm/h/d) showed a significant increase in DM and EE digestibility compared with the control group.

Item	Treatments			
days	T1	Т2	Т3	
0-15	$3.85 \pm 0.41$	$3.71 \pm 0.25$	$4.09 \pm 0.38$	
16 - 30	$4.10 \pm 0.45$	$3.99 \pm 0.25$	$4.38 \pm 0.37$	
31 - 45	$4.40 \pm 0.49$	$4.31 \pm 0.26$	$4.71 \pm 0.40$	
46 - 60	$4.73 \pm 0.52$	$4.60 \pm 0.27$	$5.07{\pm}0.39$	
61 – 75	$5.01 \pm 0.54$	$4.98 \pm 0.28$	$5.49 \pm 0.40$	
76 - 90	$5.37 \pm 0.58$	$5.38 \pm 0.29$	$5.92 \pm 0.43$	
Average	4.57	4.49	4.94	

Table (3): Effect of experimental treatments on dry matter intake (kg/h/d)

T1 = Control Group, T2 = 5 g Thyme per head/daily, and T3 = 10 g Thyme per head/daily.

Despite of a non-significant (P $\ge$ 0.05), there is improvement in the digestibility coefficient of CF among treatments was detected. Adding thyme with 10 g/h/d significantly improved the digestibility of DM, OM, EE and NFE, and non-significant (P $\ge$ 0.05) improved CP and CF compared with T2 (5 gm/h/d). Du, Xia, *et al.* (2023), concluded the same result of the increasing influences of supplementary thyme (*Thymus vulgaris L.*) on feed digestibility in sheep. Also, Kera, Feyissa, *et al.* (2022) found that introducing the

thyme (*Thymus Schimperi*) leaves and twigs in the feed improves the rumen degradability of the feeds in Sheep. Such improvements were attributed to an increase in rumen probiotics, rumen bacteria composition, and rumen enzyme concentrations which elevate protein synthesis and utilization in the rumen (Kera, Feyissa, *et al.*, 2022 and Du, Xia, *et al.*, 2023).

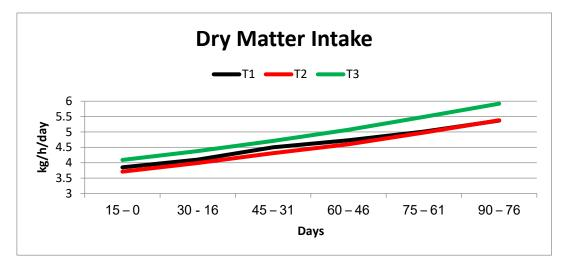


Fig (1): Effect of experimental treatments on dry matter intake (DMI).

T1 = Control Group, T2 = 5 g Thyme per head/daily, and T3 = 10 g Thyme per head/daily.

Table (4): Effect of experimental treatments	on the nutrients digestibilit	y coefficient of the Buffalo
calves.		

Item	<b>T</b> 1	Τ2	Т3
DM	62.36 ±0.67 <sup>C</sup>	$65.29 \pm 0.21^{B}$	$70.45 \pm 0.65^{A}$
OM	66.53 ±0.63 <sup>BC</sup>	69.23 ±0.37 <sup>в</sup>	$76.47 \pm 1.57$ <sup>A</sup>
СР	$64.77 \pm 0.54$ <sup>B</sup>	$66.18 \pm 0.82$ AB	$71.40 \pm 0.50$ <sup>A</sup>
CF	61.07 ±0.39	$63.38 \pm 0.76$	66.15 ±0.73
EE	$77.02 \pm 1.49$ <sup>C</sup>	$80.58 \pm 0.47$ <sup>B</sup>	$84.41 \pm 0.86$ <sup>A</sup>
NFE	71.87 ±0.25 <sup>B</sup>	74.11 ±0.86 <sup>B</sup>	$78.28 \pm 0.85$ <sup>A</sup>

*A*, *B* and *C* Means of treatments within the same row with different superscript letters are significantly different ( $P \le 0.05$ ). T1 = Control Group, T2= 5 g Thyme per head/daily, and T3= 10 g Thyme per head/daily.

#### Blood plasma parameters:

Data from Table (5) showed a significant ( $P \le 0.05$ ) gradual increase of total protein, albumin and globulin ( $P \ge 0.05$ ), while significant gradual decrease in cholesterol, AST, ALT and creatinine levels as the level of thyme decreased. Differences in thyme plasma urea were not significant. The values in all experimental groups were within normal physiological ranges (Kaneko *et al.*, 1997). The same results of total protein, albumin and globulin recorded by same results were recorded by El-Nagar *et al.* (2023) when they supplemented milk with thyme oil (2 ml), propolis (5 gm) and 5 gm propolis plus 2 ml thyme oil to newborn Friesian Calves. Also, Wafa *et. al.* (2022) and Wafa *et. al.* (2021) recorded the same results in newly born Friesian calves when they added thymus vulgaris extract (20 and 40 mg per kg BW) to calves' diet, Seifzadeh *et al.*, (2016) noticed that dietary thyme oil as a feed additive enhances blood total protein of Holstein's calves. Moreover, Froehlich, (2016) stated that supplemented diets with thyme oil increased serum protein parameters of dairy calves. Also, Belibasakis and Tsirgogianni (1996) Kumar and Dass

(2006); and Ebrahimi *et al.* (2018) reported the same results on albumin and globulin values when they feeding thyme oil supplementation in buffalo, dairy calves, and Brown Swiss calves, respectively.

The present results may be attributed that thyme vulgaris supplementation improves feed metabolism as a result to enhance apparent nutrients digestibility (table 4). In this connection, Kumar *et al.*, (1980) and Bush (1991) reported that serum total protein concentration reflects the nutritional grade of the animal and it has a great link with dietary protein level. Moreover, Khattab *et al.* (2011) noticed that the positive effects of treatment on total protein or their fractions may reflect the improving of protein anabolism by enhancing crude protein digestibility.

Regarding kidney function results, thyme supplemented groups had numerically lower levels of creatinine and urea in blood plasma. Similar results were reported by Ebrahimi *et al.* (2018) in Friesian calves, Wafa *et al.* (2021); Wafa *et. al.* (2022) and El-Nagar *et al.* (2023) on newly born Friesian calves. These results might be attributed to efficient utilization of dietary proteins by the addition of the feed additive.

Table (5): Effect of ex	sperimental treatments	on some blood	plasma p	arameters.
-------------------------	------------------------	---------------	----------	------------

Itom		Treatments	
Item	T1	Т2	Т3
Total protein (g /dl)	6.18 <sup>C</sup>	6.55 <sup>B</sup>	6.74 <sup>A</sup>
Albumin (g/dl)	2.07 <sup>C</sup>	2.25 <sup>B</sup>	2.47 <sup>A</sup>
Globulin (g /dl)	4.11	4.30	4.27
Urea (mg/dl)	31.05	30.05	30.25
Creatinine (g /dl)	1.72 <sup>A</sup>	1.55 <sup>B</sup>	1.33 <sup>C</sup>
Triglyceride (mg/dl)	64.34 <sup>B</sup>	65.95 <sup>B</sup>	68.71 <sup>A</sup>
Cholesterol (mg/dl)	101.50 <sup>A</sup>	81.12 <sup>B</sup>	81.94 <sup>B</sup>
AST (unit /L)	58.43 <sup>A</sup>	50.87 <sup>B</sup>	38.97 <sup>C</sup>
ALT (unit /L)	41.74 <sup>A</sup>	35.23 <sup>B</sup>	34.47 <sup>B</sup>

*A*, *B* and *C* Means of treatments within the same row with different superscript letters are significantly different ( $P \le 0.05$ ). T1 = Control Group, T2= 5 g Thyme per head/daily, and T3= 10 g Thyme per head/daily.

Lower N wastage by great utilization of generated ammonia in the rumen was characterized in terms of lower blood urea nitrogen (BUN) levels in thyme supplemented group. So, supplementation had no opposing impacts on glomerular filtration, thus safe for renal functioning. Also, Petit and Flipo (1992); Davidson *et al.*, (2003) noticed that urea-N concentration in the blood is highly correlated with ruminal NH3-N concentration.

Activity of AST and ALT was significantly decreased ( $P \le 0.05$ ) in treated groups (T2 and T3) when compared with those in the control group (T1). However, the values in all the groups were within normal physiological ranges (Kaneko *et al.*, 1997).

The present values of AST and ALT activity indicate normal activity of the animal hepatic tissues, consequently, thymus vulgaris addition in the present study had no adverse effect on the liver activity. These results are in harmony with those obtained by Vakili *et al.* (2013); Biricik *et al.* (2016) in calves, Ebrahimi *et al.* (2018) in Friesian calves, when they fed diets supplemented by thyme oil. In addition, Wafa, *et. al.*,(2021); Wafa *et. al.* (2022) and El-Nagar *et al.* (2023) in newly born Friesian calves reported similar results.

Regarding to the levels of cholesterol and triglycerides in treated groups showed a significant decrease ( $P \le 0.05$ ) in cholesterol values, while the values of triglycerides were significantly increased ( $P \le 0.05$ ). The values in all experimental groups were within normal physiological ranges in buffalo calves (Kaneko *et al.*, 1997) and of growing calves (Pysera and Opalka 2001 and Bozukluhan *et al.*, 2017). The same results were recorded by Wafa *et. al.* (2021) and Wafa *et. al.* (2022) on newly born Friesian calves.

## Body weight and growth performance criteria:

When calculating the relative weight gain per initial weight  $(\frac{Weight Gain}{Initial Weight} \times 100)$ , it was 47.131%, 54.595%, and 55.787% for T1, T2, and T3 respectively. Both T2 & T3 show closed values (P $\geq$ 0.05) despite double treatment administrated which may be due

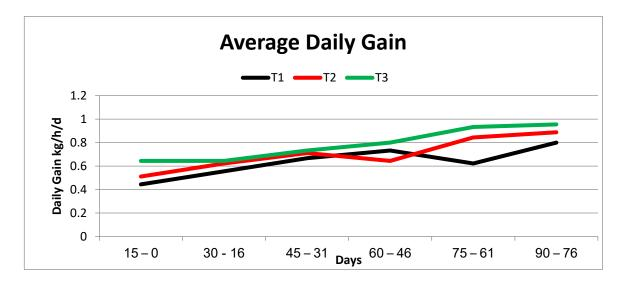
to treatment compatibility with a specific age and weight, however, both treatments T2 & T3 were higher significantly ( $P \le 0.05$ ) than the control group T1.

Item	Treatments			
	T1	Τ2	Т3	
	Animal	weight		
Initial weight	$121.66 \pm 13.19$	$116.00 \pm 8.02$	$126.66 \pm 11.66$	
Final weight	$179.00 \pm 19.42$	$179.33 \pm 9.93$	$197.32 \pm 14.34$	
Total gain	$57.34 \pm 6.64$	$63.33 \pm 2.40$	$70.66 \pm 2.72$	
days	Average daily gain (kg/h/day)			
0-15	$0.444 \pm 0.04$	0.511±0.02	$0.644 \pm 0.08$	
16 - 30	$0.555 \pm 0.11$	$0.622 \pm 0.02$	$0.644 \pm 0.02$	
31 - 45	$0.667 \pm 0.07$	0.711±0.04	0.733±0.07	
46 - 60	0.733 ±0.07	$0.644 \pm 0.04$	0.800±0.03	
61 - 75	$0.622 \pm 0.05$	$0.844 \pm 0.02$	0.933 ±0.03	
76 - 90	$0.800 \pm 0.07$	$0.888 \pm 0.05$	$0.955 \pm 0.05$	
Average	0.637 <sup>C</sup>	0.703 <sup>B</sup>	$0.785^{A}$	

Table (6): Effect of experimental treatments on changes of body weights and daily gain (kg/h/d).

*A*, *B* and *C* Means of treatments within the same row with different superscript letters are significantly different ( $P \le 0.05$ ). T1 = Control Group, T2= 5 g Thyme per head/daily, and T3= 10 g Thyme per head/daily.

## Fig. (2): Effect of experimental treatments on average daily gain (ADG).



T1 = Control Group, T2 = 5 g Thyme per head/daily, and T3 = 10 g Thyme per head/daily.

As shown in Table (6) and Fig. (2), the average daily gain (kg/h./day) was significantly higher in T3 followed by T2 and T1, respectively. A case of data value inversion has been recorded between T1 and T2 within the days' range 46-60, followed by compensatory growth in T2 that could be due to health problems in some calves within the T2 group at this days' range. Many studies have tested the effect of thyme and its extracts on growth performance. (Wafa, *et al.*, 2021, Stefańska, *et al.*, 2021, Jahani-Azizabadi,*et al.*, 2021, Wafa, *et al.*, 2022, and El-Nagar, *et al.*, 2023) mentioned that adding thyme to male calves diets especially newborn (from suckling and weaning period) has a significant effect on growth performance via activating the immune system and increasing digestion rate. Same trend was concluded on small ruminants, where showed significant (P<0.05) improvements of adding thyme on the average daily gain (Andri, *et al.*, 2020, Shahravan, *et al.*, 2022, Khattab, *et al.*, 2022). On the other hand, there were no significant (P>0.05)

results for thymol administration on compensatory growth in severe feed-restricted of male Baluchi lambs (Ahmadibonakdar, *et al.*, 2024).

#### Feed conversion (kg DM/ kg gain):

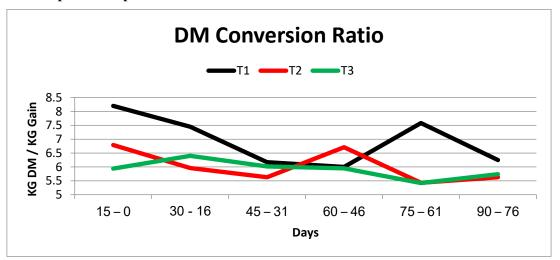
The current results of dry matter conversion ratio (kg DM/kg gain) output data (Table 7) demonstrated that supplemented buffalo male calves with 10g of ground thyme stems and leaves (T3) showed the most superiorly significant ( $P \le 0.05$ ) conversion efficiency (Table 7) compared with (T2) and (T1). Furthermore, supplementation with 5g of thyme (T2) showed a significant (P≤0.05) efficiency of dry matter conversion ratio compared with the control group (T1). Table (7) gives more detail. This finding follows the same path that's been obtained by Shahjalal et al. (2000) on goats. However, Du Xia et al. (2023) concluded that the improvement in feed conversion rate when supplemented Chinese Hu sheep feed with thyme was attributed to the effect on TP and ALB concentrations in serum, which are associated with protein synthesis. Adding to the increased effect of thyme supplementations on the relative abundances of the probiotics o\_Lactobacillales, f\_Lactobacillaceae and g\_Lactobacillus and increasing the bacteria g\_Eubacterium\_saphenum and f\_Oscillospiraceae g\_UCG-002 group in the rumen liquor. Whatever, Rahmati Zaed et al. (2023) mentioned that adding a mixture of peppermint, thyme, and rosemary essential oils in a ratio of (3:1:2), respectively, to the fattening lamb's diet reduced both the total volatile fatty acids and acetate concentrations and hadn't a significant effect on the lamb's performance parameters or the immune system, which may be due to the effects of changing the chemical contents of these essential oils when they were mixed together.

Item	Treatments			
Days	T1	Т2	Т3	
0-15	8.20±0.09	6.79±0.18	5.94±0.26	
16 - 30	7.45±1.37	5.96±0.37	$6.40 \pm 0.84$	
31 - 45	6.17±0.29	5.63±0.35	6.02±0.36	
46 - 60	6.00±0.24	6.71±0.41	5.95±0.79	
61 - 75	7.58±0.16	5.43±0.19	5.42±0.24	
76 - 90	6.25±0.22	5.63±0.43	5.74±0.13	
Average	6.94 <sup>A</sup>	6.03 <sup>B</sup>	5.91 <sup>C</sup>	

Table (7): Effect of experimental treatments on dry matter conversion (kg DM/ kg gain).

*A*, *B* and *C* Means of treatments within the same row with different superscript letters are significantly different ( $P \le 0.05$ ). T1 = Control Group, T2= 5 g Thyme per head/daily, and T3= 10 g Thyme per head/daily.

# Fig (3): Effect of experimental treatments on dry matter (DM) Conversion Ratio during the experimental period.



T1 = Control Group, T2 = 5 g Thyme per head/daily, and T3 = 10 g Thyme per head/daily.

As shown in Fig. (3), the DM conversion ratio (kg DM intake/kg gain) was efficiently higher ( $P \le 0.05$ ) in T3, followed by T2 and T1. A case of data value inversion between T1 and T2 within the days' range of 16–45 and 76–90, which was in favour of T2, did not show superiority for the lower treatment T2 due to the severe relapse of DM conversion efficiency even when compared with the control treatment T1.

## CONCLUSION

The obtained results from this study suggested that supplementation of buffalo calves with thyme plant (stems and leaves) as a rate of 5 and 10 gm/h/d improved dry matter intake, nutrients digestibility, total weight gains, daily weight gains, feed conversion rates and haemobiochemical profile. The best results were recorded for 10 gm dose.

### REFERENCES

- AOAC, (1995). Official methods of analysis. 15th ed. Association of Official Analytical Chemists. Arlongton, Virginia II USA.
- Ahmadibonakdar, Y; A. reza Vakili; A. Javadmanesh and H. Rajaei-Sharifabadi (2024). Effect of thymol on the efficiency of feed utilization and compensatory growth in severe feed-restricted lambs. https://doi.org/10.21203/rs.3.rs-3865246/v1
- Al-Asmari, A. K; M. T. Athar; A. A. Al-Faraidy and M. S. Almuhaiza (2017). Chemical composition of essential oil of Thymus vulgaris collected from Saudi Arabian market. Asian Pacific Journal of Tropical Biomedicine, 7(2), 147-150. https://doi.org/10.1016/j.apjtb.2016.11.023
- Andri, F.; A. N. Huda and M. Marjuki (2020). The use of essential oils as a growth promoter for small ruminants: a systematic review and meta-analysis. F1000Research, 9. https://doi.org/10.12688/f1000research.24123.2
- Armstrong, W. D. and C. W. Carr (1964). Physiological Chemistry 3rd ed. pp., 75 Burges Publishing CO. Minneapolis, Minnesota, USA.
- Belibasakis, N. G and D. Tsirgogianni (1996). Effects of niacin on milk yield, milk composition, and blood components of dairy cows in hot weather. Animal Feed Science and Technology, 64(1), 53-59. https://doi.org/10.1016/s0377-8401(96)01052-8
- Benchaar, C. (2021). Diet supplementation with thyme oil and its main component thymol failed to favorably alter rumen fermentation, improve nutrient utilization, or enhance milk production in dairy cows. Journal of Dairy Science, 104(1), pp.324-336. https://doi.org/10.3168/jds.2020-18401
- Benchaar, C; S. Calsamiglia; A. V. Chaves; G. R. Fraser; D. Colombatto; T. A. McAllister and K. A. Beauchemin (2008). A review of plant-derived essential oils in ruminant nutrition and production. Animal feed science and technology, 145 (1-4),209-228. https://doi.org/10.1016/j.anifeedsci.2007.04.014
- Biricik, H; H. H. Oral; A. M. Talug; S. S. Cengiz; M. Koyuncu and S. Dikmen (2016). The effects of carvacrol and/or thymol on the performance, blood and rumen parameters, and carcass traits of Merino sheep. Turk. J. Vet. Anim. Sci., 40: 651-659. https://doi.org/10.3906/vet-1601-53
- Bozukluhan, K; O. Merhan,; H. I. Gokce; H. A. Deveci; G. Gokce; M. Ogun and S. Marasli (2017). Alterations in lipid profile in neonatal calves affected by diarrhea. Veterinary world, 10(7),786-789. https://doi.org/10.14202/vetworld.2017.786-789
- Bush B.M (1991). Interpretation of Laboratory Results for Small Animal Clinicians. Oxford Blackwell Scientific Publications, London.
- Dauqan, E. M. and A. Abdullah (2017). Medicinal and functional values of thyme (Thymus vulgaris L.) herb. Journal of Applied Biology & Biotechnology, 5(2), 17-22. https://doi.org/10.7324/JABB.2017.50203

Davidson, S; B. A. Hopkins; D. E. Diaz; S. M. Bolt; C. Brownie; V. Fellner and L. W. Whitlow (2003). Effects of amounts and degradability of dietary protein on lactation, nitrogen utilization, and excretion in early lactation Holstein cows. Journal of Dairy Science, 86(5), 1681-1689. https://doi.org/10.3168/jds.S0022-0302(03)73754-0

Duncan, D. B. (1955). Multiple range and multiple F tests. biometrics, 11(1), 1-42.

- Doumas, B. T.; W. A. Watson and H. G. Biggs (1997). Albumin standards and the measurement of serum albumin with bromcresol green. Clinica chimica acta, 258(1), 21-30. https://doi.org/10.1016/0009-8981(71)90365-2
- Du, X.; X. Cheng; Ji. K; A.A. Degen; Y. Liang; X. Wu; Q. Dong; M. Feng; D. Jiao; H. Cong; and G. Yang (2023). Effects of supplementary thyme on immunity responses, antioxidant indices, rumen enzymes concentrations and rumen bacteria composition in Hu sheep. Animal Feed Science and Technology, 306, p.115828. https://doi.org/10.1016/j.anifeedsci.2023.115828
- Ebrahimi, M. A; S. Sobhanirad and A. R. Bayat (2018). Effects of Ajwain (Trachyspermum ammi) and Thyme (Thymus vulgaris) Oils on nutrients digestibility, blood parameters and growth performance of brown swiss neonatal calves. Iranian Journal of Applied Animal Science, 8(3), 387-395.
- El-Essawy, A. M; U. Y. Anele; A. M. Abdel-Wahed; A. R. Abdou and I. M. Khattab (2021). Effects of anise, clove and thyme essential oils supplementation on rumen fermentation, blood metabolites, milk yield and milk composition in lactating goats. Animal Feed Science and Technology, 271, 114760. https://doi.org/10.1016/j.anifeedsci.2020.114760
- El-Nagar, H. A; A. M. El-Hais; A. H. Abd El-Aziz; W. M. Wafa; M. S. Faraag; M. I. Badawy and S. E. S. Atia (2023). Growth performance, immunity, and general health status of newborn friesian calves fed milk supplemented with propolis, thyme, or their combination, as antioxidants, during the suckling period. Adv. Anim. Vet. Sci, 11(11), 1830-1839.
- https://doi.org/10.17582/journal.aavs/2023/11.11.1830.1839
- Fassati, P. and L. Principe (1982). Enzymatic colorimetric method for the
- determination of triglycerides. Clin. Chem, 28, 2077.
- Firkins, J.L; Z. Yu and M. Morrison (2007). Ruminal nitrogen metabolism: perspectives for integration of microbiology and nutrition for dairy. Journal of dairy science, 90, pp.E1-E16. https://doi.org/10.3168/jds.2006-518
- Froehlich A. K. (2016). Evaluation of essential oils (stay strong) for dairy calves. M. Sci., Biological Sciences, Dairy Science, South Dakota State Univ., U.S.A. Electronic Theses and Dissertations.
- Husdan, H. and A. Rapoport (1968). Estimation of creatinine by the Jaffe reaction: a comparison of three methods. Clinical chemistry, 14(3), 222-238.
- Jahani-Azizabadi, H; H. Baraz; N. Bagheri and M. H. Ghaffari (2022). Effects of a mixture of phytobioticrich herbal extracts on growth performance, blood metabolites, rumen fermentation, and bacterial population of dairy calves. Journal of Dairy Science, 105(6), pp.5062-5073. https://doi.org/10.3168/jds.2021-20687
- Kaneko J. J; J. W. Harvey and M. L. Bruss (1997). Clinical Biochemistry of Domestic Animals, 5th edn. Academic Press, San Diego, California, USA. https://doi.org/10.1016/B978-012396305-5/50032-4
- Kera, F; M. Urge; G. Animut and A. Tolera (2022). Effects of Inclusion of Different Levels of Ethiopian Thyme (Thymus schimperi Ronniger) as Natural Additive on Chemical Composition and In Sacco Dry Matter Degradability of Total Mixed Ration and Feed Ingredients. Open Journal of Veterinary Medicine, 12(11), pp.155-169. https://doi.org/10.4236/ojvm.2022.1211013
- Khamisabadi, H; F. Kafilzadeh And B. Charaien (2016). Effect of thyme (Thymus vulgaris) or peppermint (Mentha piperita) on performance, digestibility and blood metabolites of fattening Sanjabi lambs. Biharean biologist, 10(2).
- Khattab, H. M; A. M. Badr; M. M. Abdelfarrag and A. M. Singer (2022). The Supplementary Effect of Some Medicinal Plant Mixtures on the Productive Performance of Saidi Lambs. Acta Scientific Veterinary Sciences (ISSN: 2582-3183), 4(9). https://doi.org/10.31080/ASVS.2022.04.0490
- Khattab, T. A; M. S. Abdelrahman and M. Rehan (2020). Textile dyeing industry: environmental impacts and remediation. Environmental Science and Pollution Research, 27(4), 3803-3818. https://doi.org/10.1007/s11356-019-07137-z

- Khattab H. M; A. Z. El-Basiony; S. M. Hamdy; A. A. Marwan (2011). Immune response and productive performance of dairy buffaloes and their offspring supplemented with black seed oil. Iran. J. Appl. Anim. Sci., 1(4): 227-234.
- Kumar R; R. S. Dass (2006). Effect of niacin supplementation on growth, nutrient utilization and blood biochemical profile in male calves. Asian-Aust. J. Anim. Sci., 19(10): 1422-1428. https://doi.org/10.5713/ajas.2006.1422
- Kumar N; U. B. Singh and D. N. Verma (1981). Effect of different levels of dietry protein and energy on growth of male buffalo calves. Ind J Anim Sci, 15: 513-517.
- March, W. (1965). clin. Chem., 11. 624(Pp 967-973).
- Nieto, G. (2020). A review on applications and uses of thymus in the food industry. Plants, 9 (8), 961. https://doi.org/10.3390/plants9080961
- NRC (National Research Council) 2001. Nutrient Requirements of Cattle. National Academy Press, Washington, DC, USA. 114 Pp.
- Omidbeygi, M; M. Barzegar; Z. Hamidi and H. Naghdibadi (2007). Antifungal activity of thyme, summer savory and clove essential oils against Aspergillus flavus in liquid medium and tomato paste. Food control, 18(12), pp.1518-1523. https://doi.org/10.1016/j.foodcont.2006.12.003
- Ornaghia M. G; A. C. P. Rodrigo; A. T. Juliana; M. Camila; C. P. V. Ana; A. Guerreroc; C. Sañudoc; M. D. M. Campoc and I. N. Pradoa (2017). Essential oils in the diet of young bulls: Effect on animal performance, digestibility, temperament, feeding behaviour and carcass characteristics. Animal Feed Science and Technology 234 (2017) 274–283. https://doi.org/10.1016/j.anifeedsci.2017.10.008
- Özgüven, M. and S. Tansi (1998). Drug yield and essential oil of Thymus vulgaris L. as in influenced by ecological and ontogenetical variation. Turkish journal of agriculture and forestry, 22(6), 537-542.
- Petit, É. V. and P. M. Flipot (1992). Feed utilization of beef steers fed grass as hay or silage with or without nitrogen supplementation. Journal of animal science, 70(3), 876-883. https://doi.org/10.2527/1992.703876x
- Pysera, B. and A. Opalka (2001). Lipids and lipoproteins in blood serum of calves receiving Yea-Sacc1026 dietary supplement. Journal of Animal and Feed Sciences, 10, 77-82. https://doi.org/10.22358/jafs/70037/2001
- SAS, 2001. Statistical Analysis System guide: Version 8.2th. Institute Inc. Cary. Nc. USA.
- Schneider B. H. and P. W. Flatt (1975). The evaluation of Feeds through Digestibility Experiments the Univ. of Georgia Press Athens 30602.
- Seifzadeh, S; A. F. Mirzaei; H. Abdibenemar; J. Seifdavati and B. Navidshad (2017). The effects of a medical plant mix and probiotic on performance and health status of suckling Holstein calves. Italian Journal of Animal Science, 16(1), 44-51. https://doi.org/10.1080/1828051X.2016.1249421
- Shaaban, M. M; A. E. Kholif; A. M. Abd El Tawab; M. A. Radwan; F. I. Hadhoud; M. S. A. Khattab and U. Y. Anele (2021). Thyme and celery as potential alternatives to ionophores use in livestock production: their effects on feed utilization, growth performance and meat quality of Barki lambs. Small Ruminant Research, 200, 106400. https://doi.org/10.1016/j.smallrumres.2021.106400
- Shahjalal, M; M. A. A. Bishwas; A. M. M. Tareque and H. Dohi (2000). Growth and carcass characteristics of goats given diets varying protein concentration and feeding level. Asian-Australasian Journal of Animal Sciences, 13(5), 613-618. https://doi.org/10.5713/ajas.2000.613
- Shahravan, S; T. Ghoorchi; B. Dastar; A. Toghdory and M. Mohajer (2022). Effect of different levels of thyme extract on nitrogen retention, gas production, microbial population, protozoa and some blood parameters in fattening lambs and Kids. Animal Science Research, 32(3), 19-34.
- Stahl-Biskup, E. and R. P. Venskutonis (2012). Thyme. In *Handbook of herbs and spices* (pp. 499-525). Woodhead Publishing. https://doi.org/10.1533/9780857095671.499
- Stefańska, B; J. Sroka; F. Katzer; P. Goliński and W. Nowak (2021). The effect of probiotics, phytobiotics and their combination as feed additives in the diet of dairy calves on performance, rumen fermentation and blood metabolites during the preweaning period. Animal Feed Science and Technology, 272, 114738. https://doi.org/10.1016/j.anifeedsci.2020.114738
- Trinder, P. (1969). Colorimetric method for the determination of blood glucose. *Anim. Clim. Biochem*, *6*, 24.
- Rahmati Zaed, M; F. Hozhabri and F. Kafilzadeh (2023). The effect of adding a mixture of peppermint, thyme and rosemary essential oils to diet on growth performance, rumen fermentation parameters and

blood metabolites of fattening lambs. Iranian Journal of Animal Science, 53(4), 273-285. https://doi.org/10.22059/IJAS.2022.340407.653879

- Reitman, S. and S. Frankel (1957). A colorimetric method for the determination of serum glutamic oxalacetic and glutamic pyruvic transaminases. American journal of clinical pathology, 28(1), 56-63.
- Vakili, A. R; B. Khorrami; M. D. Mesgaran and E. Parand (2013). The effects of thyme and cinnamon essential oils on performance, rumen fermentation and blood metabolites in Holstein calves consuming high concentrate diet. Asian-Australasian Journal of Animal Sciences, 26(7), 935 -944. https://doi.org/10.5713/ajas.2012.12636
- Wafa, W. M; E. Tawab; A. A. A. Elhofy and Y. M. Bedawy (2021). Immune response, health status, blood components and growth performance of suckling calves treated with thymus vulgaris extract. *Journal of Animal Health Production*, 9(3), 342-351. https://doi.org/10.17582/journal.jahp/2021/9.3.342.351
- Wafa, W. M. F; A. M. El-Hais and M. M. Abo Teba (2022). Effect of Probax, thyme extract, and their combination on growth performance, rumen function, and blood parameters of Friesian calves. Journal of Animal and Poultry Production, 13(6), 81-89. https://doi.org/10.21608/JAPPMU.2022.145076.1042
- Walsh, J. P; K. Weber and J. D. Margolis (2003). Social issues and management: Our lost cause found. Journal of management, 29(6), 859-881. https://doi.org/10.1016/S0149-2063(03)00082-5
- Yang, W. Z; C. Benchaar; B. N. Ametaj and K. A. Beauchemin (2010). Dose response to eugenol supplementation in growing beef cattle: Ruminal fermentation and intestinal digestion. Animal Feed Science and Technology, 158(1-2), 57-64. https://doi.org/10.1016/j.anifeedsci.2010.03.019

# تأثير إضافة الزعتر على المقدرة الهضمية وبعض القياسات الكيميائية الحيوية للدم والأداء الإنتاجي في العجول الجاموسي.

أحمد عبد الله مروان<sup>1</sup>، وائل صلاح الدسوقى<sup>2</sup> و عبد الله منصور سنجر <sup>3</sup>

اقسم الإنتاج الحيواني، كلية الزراعة، جامعة عين شمس، مصر. <sup>2</sup> قسم بحوث الأرصاد الجوية الزراعية، المعمل المركزي للمناخ الزراعي، مركز البحوث الزراعية، وزارة الزراعة واستصلاح الأراضي، مصر. تقسم الإنتاج الحيواني والدواجن، كلية الزراعة والموارد الطبيعية. جامعة أسوان، مصر.

تم إجراء هذا البحث على عدد 15 عجل جاموسي عند عمر 4-6 شهور ومتوسط وزن 121.44 كجم لتقييم تأثير اضافة علائق مكملة بنبات الزعتر علي معايير أداء النمو ومعامل الهضم وبعض المؤشرات الكيميائية الحيوية قسمت بشكل عشوائي الي ثلاث مجمو عات متساوية (5 لكل منها):

تم تغذية حيوانات المجموعة الضابطة (T1) على النظام الغذائي الأساسي فقط وتم تغذية حيوانات المجموعة الثانية (T2) والمجموعة الثالثة (T2) والمجموعة الثالثة (T3) (المجموعات المعالجة) بالنظام الغذائي الأساسي المكمل ب 5 و 10 جم من نبات الزعتر لكل رأس يوميا ، على التوالي. استمرت التجربة لمدة 90 يوما.

. تم الحصول على بلازماً الدم من جميع حيوانات كل مجموعة (المجموعة الضابطة والمجموعات المعالجة) عند الانتهاء من الدراسة للكشف عن بعض المعلمات البيوكيميائية في الدم.

أظهرت النتائج أن المجموعات المعالجة كانت أعلى معنويا (P≤0.05) في البروتين الكلي لبلازما الدم والألبومين والدهون الثلاثية والجلوبيولين (P≥0.05) ، بينما كانت هناك انخفاضات معنوية في AST و ALT والكرياتينين في المجموعات المعالجة بالزعتر (T2 و T3) مقارنة بتلك الموجودة في المجموعة الضابطة (T1).

ُ سُجلتُ المُجموعاتُ المُكملةُ بنباتُ الزعتر (T2 وَ37) تحسنا معنويا (0.05)P) في المقدرة الهضمية ومعدلات النمو وكفاءة التحول الغذائية مقارنة بالمجموعة الضابطة (T1). أظهرت النتائج التي تم الحصول عليها من هذه الدراسة أن العجول الجاموسي التي تغذت على علائق مدعمة بنبات الزعتر كعشب طبي، زيادة في الوزن الكلي، وزيادة في معدل النمو اليومي ومعدلات تحويل الأعلاف.